Questions Aligned to In	nTASC Standard	I 2: Learning Differences The	teacher uses understand	ling of individual differences and diverse cultures
and communities to en	sure inclusive le	earning environments that en	able each learner to mee	et high standards.
Develops instruction to	address studer	nts with special needs		
		К-6		All Grade
	EPP Total	Elementary Education	Mild Intervention	Physical Education
Eligible Respondents	6	4	1	1
Average Score	2.83	2.75	3	3
Passing Score	3	3	3	3
Demonstrates understa	inding of and re	gard for sensitivity to individ	uals of other races, cultu	res, religions, special needs, and gender; uses
culturally responsive pe	edagogy			
	EPP Total	Elementary Education	Mild Intervention	Physical Education
Eligible Respondents	6	4	1	1
Average Score	3	3	3	3
Passing Score	3	3	3	3

Questions Aligned to Ir	TASC Standard	3: Learning Environments T	he teacher works with ot	hers to create environments that support	
individual and collabora	ative learning, ar	nd that encourage positive so	ocial interaction, active e	ngagement in learning, and self-motivation.	
Demonstrates a caring	attitude toward	all students			
K-6 All Grade					
	EPP Total	Elementary Education	Mild Intervention	Physical Education	
Eligible Respondents	6	4	1	1	
Average Score	3.5	3.5	3	4	
Passing Score	3	3	3	4	
Creates a classroom en	vironment whicl	n supports student learning;	manages classroom and	student behavior effectively	
	EPP Total	Elementary Education	Mild Intervention	Physical Education	
Eligible Respondents	6	4	1	1	
Average Score	3.17	3	4	3	
Passing Score	3	3	3	3	

Questions Aligned to InTASC Standard 4: Content Knowledge The teacher understands the central concepts, tools of inquiry, and structures
of the discipline(s) he or she teaches and creates learning experiences that make the discipline accessible and meaningful for learners to
assure mastery of the content.

Demonstrates knowledge of subject matter; creates lessons which demonstrate deep mastery of content knowledge, the intricate relationships between the content area of focus and other disciplines, as well as the appropriate pedagogy for teaching the content

		К-б		All Grade
	EPP Total	Elementary Education	Mild Intervention	Physical Education
Eligible Respondents	6	4	1	0
Average Score	3	3	3	Not Observed
Passing Score	3	3	3	3
Demonstrates ability to	develop short ar	nd long range goals and plans	5	
	EPP Total	Elementary Education	Mild Intervention	Physical Education
Eligible Respondents	6	4	1	1
Average Score	2.83	2.75	3	3
Passing Score	3	3	3	3

Questions Aligned to InTASC Standard 5: Application of Content The teacher understands how to connect concepts and use differing perspectives to engage learners in critical thinking, creativity, and collaborative problem solving related to authentic local and global issues.

Applies content knowledge by connecting different disciplines as well as using different perspectives to provide students with opportunities for critical thinking

		K-6		All Grade
	EPP Total	Elementary Education	Mild Intervention	Physical Education
Eligible Respondents	6	4	1	0
Average Score	3.4	3.25	4	Not Observed
Passing Score	3	3	3	3

-		6: Assessment The teacher progress, and to guide the		ultiple methods of assessment to engage learners lecision making.
		by using developmentally ap		
		K-6		All Grade
	EPP Total	Elementary Education	Mild Intervention	Physical Education
Eligible Respondents	6	4	1	1
Average Score	3.17	3	4	3
Passing Score	3	3	3	3
Documents improveme	nt of student le	earning		
	EPP Total	Elementary Education	Mild Intervention	Physical Education
Eligible Respondents	5	3	1	1
Average Score	3.2	3	3	4
Passing Score	3	3	3	3

Questions Aligned to InTASC Standard 7: Planning for Instruction The teacher plans instruction that supports every student in meeting rigorous learning goals by drawing upon knowledge of content areas, curriculum, cross-disciplinary skills, and pedagogy, as well as knowledge of learners and the community context.

Demonstrates effective	lesson planning			
		К-6		All Grade
	EPP Total	Elementary Education	Mild Intervention	Physical Education
Eligible Respondents	5	4	1	0
Average Score	3.2	3.25	3	Not observed
Passing Score	3	3	3	3
Addresses state studen	t academic stan	dards		
	EPP Total	Elementary Education	Mild Intervention	Physical Education
Eligible Respondents	5	4	1	0
Average Score	2.8	2.75	3	Not observed
Passing Score	3	3	3	3

Questions Aligned to InTASC Standard 8: Instructional Strategies The teacher understands and uses a variety of instructional strategies to encourage learners to develop deep understanding of content areas and their connections, and to build skills to apply knowledge in meaningful ways.

Exhibits knowledge and application of technology in designing lessons					
	K-6 All Grade				
EPP Total Elementary Education Mild Intervention Physical Education				Physical Education	
Eligible Respondents	6	4	1	1	
Average Score	verage Score 3.67 3.5 4 4				
Passing Score 3 3 3					

Table ____: Questions Aligned to InTASC 9: Professional Learning and Ethical Practice The teacher engages in ongoing professional learning and uses evidence to continually evaluate his/her practice, particularly the effects of his/her choices and actions on others (learners, families, other professionals, and the community), and adapts practice to meet the needs of each learner.

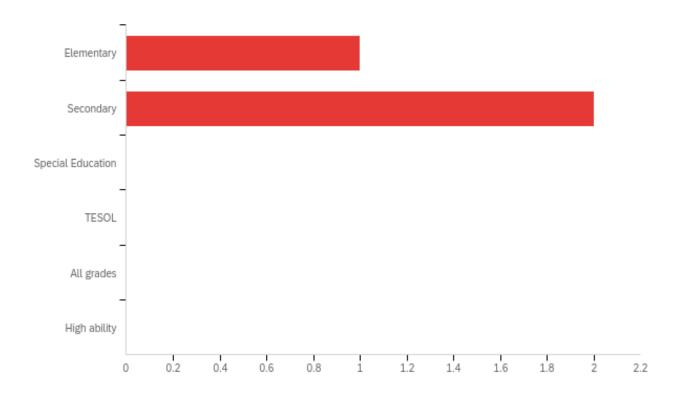
Demonstrates professionalism by: making ethical, sound decisions; embracing leadership opportunities in the classroom, school community, and profession

		1		
		К-б		All Grade
	EPP Total	Elementary Education	Mild Intervention	Physical Education
Eligible Respondents	6	4	1	1
Average Score	3.17	3.25	3	3
Passing Score	3	3	3	3
Reflects upon and analy	zes performance	e to increase teaching effecti	veness	
	EPP Total	Elementary Education	Mild Intervention	Physical Education
Eligible Respondents	6	4	1	1
Average Score	3.17	3	4	3
Passing Score	3	3	3	3

to take responsibility fo	or student learn	•	ers, families, colleagues	eks appropriate leadership roles and opportunities , other school professionals, and community
		meeting professional respons		stently, and thoroughly
		К-6		All Grade
	EPP Total	Elementary Education	Mild Intervention	Physical Education
Eligible Respondents	6	4	1	1
Average Score	3.5	3	3	3
Passing Score	3	3	3	3
Communicates with sta	keholders effec	tively in both oral and writte	n form	
	EPP Total	Elementary Education	Mild Intervention	Physical Education
Eligible Respondents	6	4	1	1
Average Score	3.5	3.25	4	4
Passing Score	3	3	3	3

Principal's Survey: First-Year Teachers

Q3 - Please indicate the teacher's area of certification (Select all that apply):



#	Answer	%	Count
1	Elementary	33.33%	1
2	Secondary	66.67%	2
3	Special Education	0.00%	0

4	TESOL	0.00%	0
5	All grades	0.00%	0
6	High ability	0.00%	0
	Total	100%	3

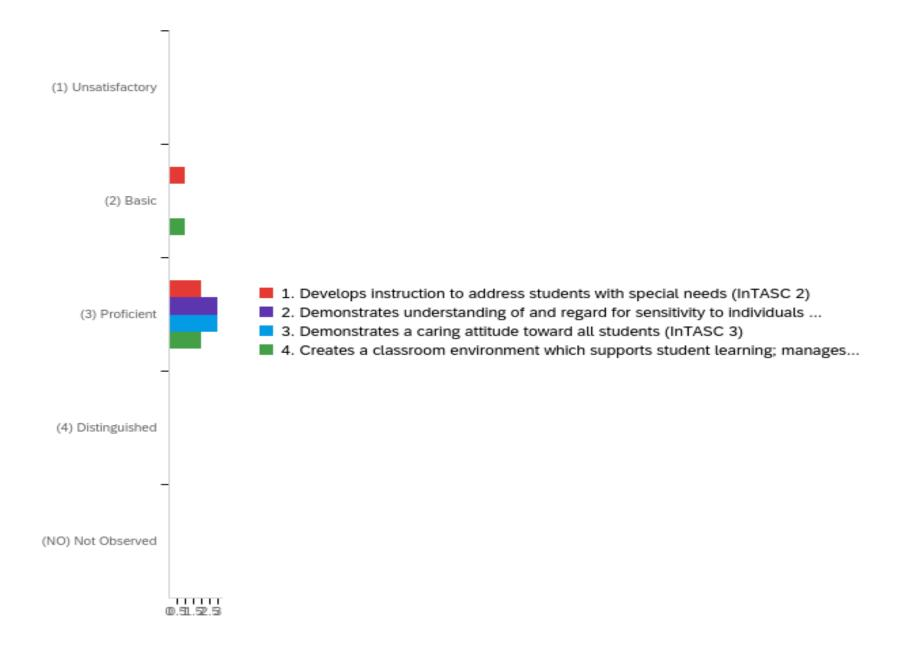
Q15 - Please indicate the grade level and/or the subject(s) taught:

Please indicate the grade level and/or the subject(s) taught:

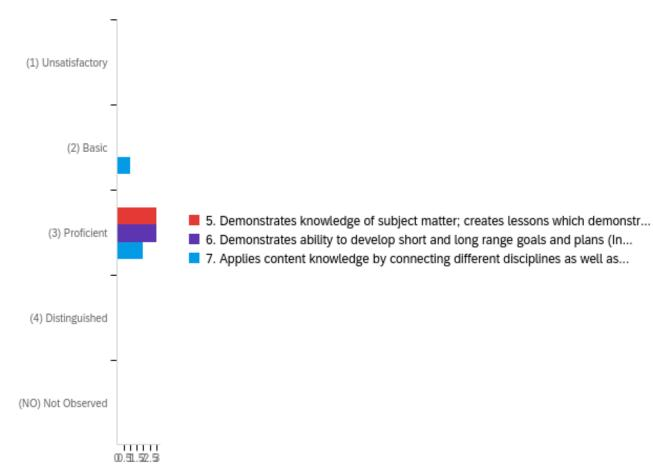
9th Grade English 1st Grade

7 - 12 Spanish

Q7 - Learner and Learning (InTASC 1-3)



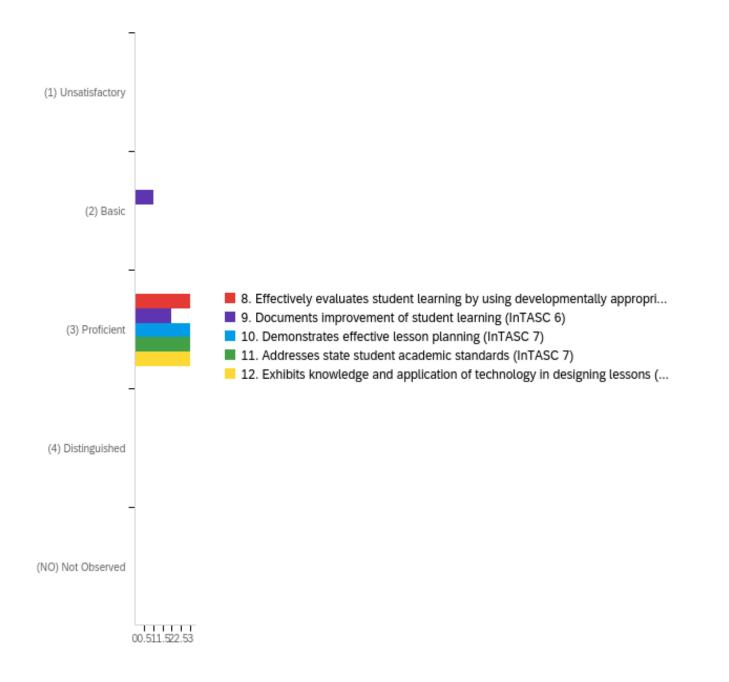
#	Question	(1) Unsatisfactory		(2) Basic		(3) Proficient		(4) Distinguished		(NO) Not Observed		Total
1	1. Develops instruction to address students with special needs (InTASC 2)	0.00%	0	33.33%	1	66.67%	2	0.00%	0	0.00%	0	3
2	 Demonstrates understanding of and regard for sensitivity to individuals of other races, cultures, religions, special needs, and gender; uses culturally responsive pedagogy (InTASC 2) 	0.00%	0	0.00%	0	100.00%	3	0.00%	0	0.00%	0	3
3	3. Demonstrates a caring attitude toward all students (InTASC 3)	0.00%	0	0.00%	0	100.00%	3	0.00%	0	0.00%	0	3
4	 Creates a classroom environment which supports student learning; manages classroom and student behavior effectively (InTASC 3) 	0.00%	0	33.33%	1	66.67%	2	0.00%	0	0.00%	0	3



Q10 - Content (InTASC 4-5)

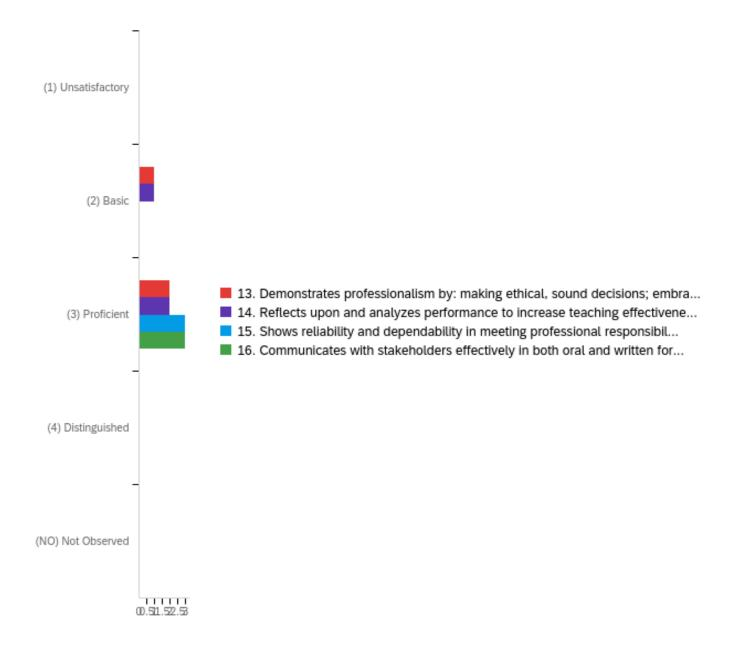
#	Question	(1) Unsatisfactory		(2) Basic		(3) Proficient		(4) Distinguished		(NO) Not Observed		Total
1	5. Demonstrates knowledge of subject matter; creates lessons which demonstrate deep mastery of content knowledge, the intricate relationships between the content area of focus and other disciplines, as well as the appropriate pedagogy for teaching the content (InTASC 4)	0.00%	0	0.00%	0	100.00%	3	0.00%	0	0.00%	0	3
2	6. Demonstrates ability to develop short and long range goals and plans (InTASC 4)	0.00%	0	0.00%	0	100.00%	3	0.00%	0	0.00%	0	3
3	7. Applies content knowledge by connecting different disciplines as well as using different perspectives to provide students with opportunities for critical thinking (InTASC 5)	0.00%	0	33.33%	1	66.67%	2	0.00%	0	0.00%	0	3

Q11 - Instructional Practice (InTASC 6-8)

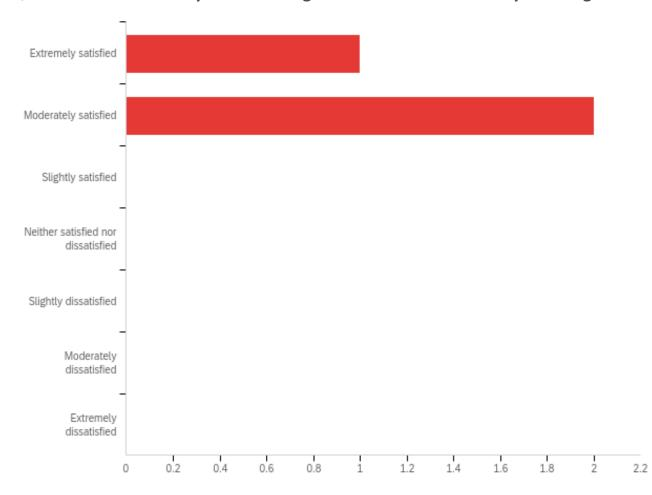


#	Question	(1) Unsatisfactory		(2) Basic		(3) Proficient		(4) Distinguished		(NO) Not Observed		Total
1	 8. Effectively evaluates student learning by using developmentally appropriate, ongoing assessment (InTASC 6) 	0.00%	0	0.00%	0	100.00%	3	0.00%	0	0.00%	0	3
2	9. Documents improvement of student learning (InTASC 6)	0.00%	0	33.33%	1	66.67%	2	0.00%	0	0.00%	0	3
3	10. Demonstrates effective lesson planning (InTASC 7)	0.00%	0	0.00%	0	100.00%	3	0.00%	0	0.00%	0	3
4	11. Addresses state student academic standards (InTASC 7)	0.00%	0	0.00%	0	100.00%	3	0.00%	0	0.00%	0	3
5	 Exhibits knowledge and application of technology in designing lessons (InTASC 8) 	0.00%	0	0.00%	0	100.00%	3	0.00%	0	0.00%	0	3

Q12 - Professional Responsibility (InTASC 9-10)



#	Question	(1) Unsatisfactory		(2) Basic		(3) Proficient		(4) Distinguished		(NO) Not Observed		Total
1	 Demonstrates professionalism by: making ethical, sound decisions; embracing leadership opportunities in the classroom, school community, and profession (InTASC 9) 	0.00%	0	33.33%	1	66.67%	2	0.00%	0	0.00%	0	3
2	14. Reflects upon and analyzes performance to increase teaching effectiveness (InTASC 9)	0.00%	0	33.33%	1	66.67%	2	0.00%	0	0.00%	0	3
3	15. Shows reliability and dependability in meeting professional responsibilities promptly, consistently, and thoroughly (InTASC 10)	0.00%	0	0.00%	0	100.00%	3	0.00%	0	0.00%	0	3
4	16. Communicates with stakeholders effectively in both oral and written form (InTASC 10)	0.00%	0	0.00%	0	100.00%	3	0.00%	0	0.00%	0	3



Q16 - How satisfied are you with hiring the Manchester University teaching candidate?

#	Field	Minimum	Maximum	Mean	Std Deviation	Variance	Count
1	How satisfied are you with hiring the Manchester University teaching candidate?	1.00	2.00	1.67	0.47	0.22	3

#	Answer	%	Count
1	Extremely satisfied	33.33%	1
2	Moderately satisfied	66.67%	2
3	Slightly satisfied	0.00%	0
4	Neither satisfied nor dissatisfied	0.00%	0
5	Slightly dissatisfied	0.00%	0
6	Moderately dissatisfied	0.00%	0
7	Extremely dissatisfied	0.00%	0
	Total	100%	3